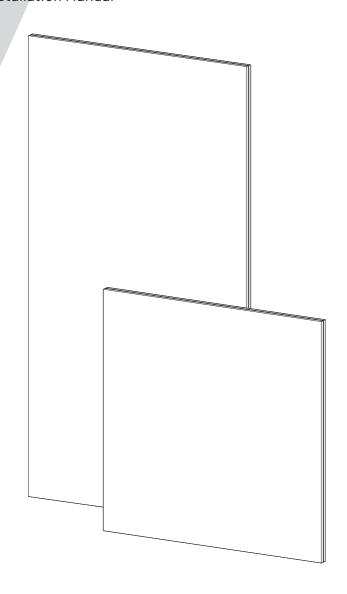
# **Flat Panel VMT**

Installation Manual








## Included

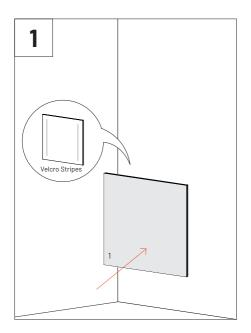


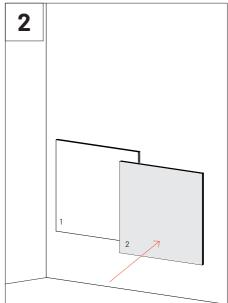
### Not Included

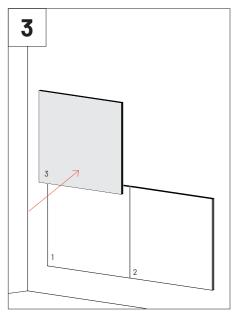


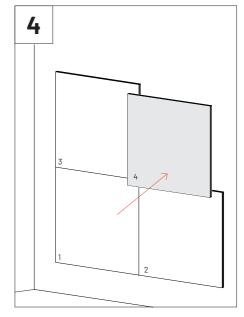
## Available formats

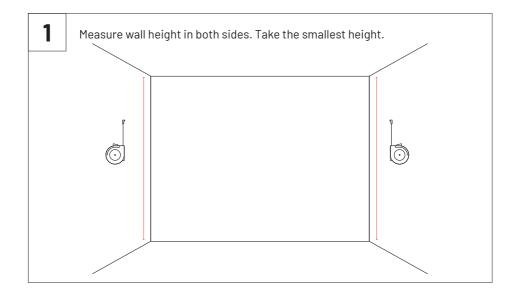


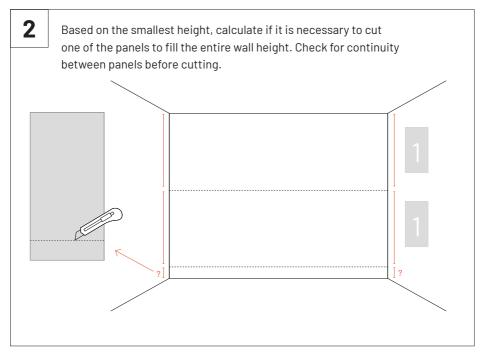




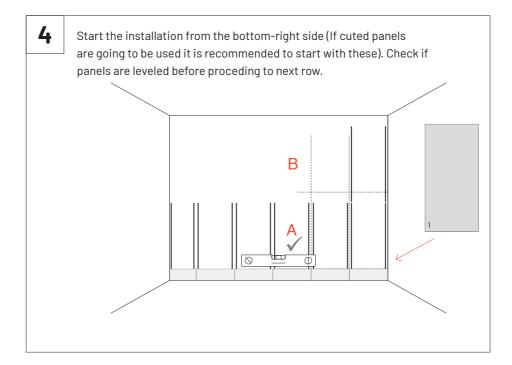


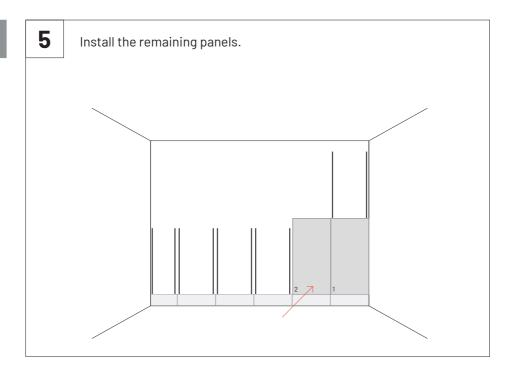


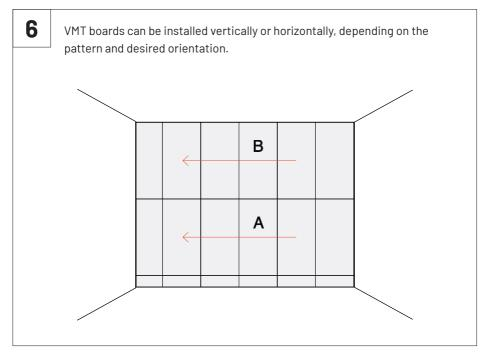




Glue the Velcro tape in the wall. It is recommended to use 2 stripes of Velcro per panel (included). You can also glue the panels directly to the wall with Flexi Glue Ultra







İ

For the installation of Flat Panel VMT on the ceiling, we recommend using Flexi Glue Ultra.

Do not apply Flat Panel VMT behind radiators or too close to a heat source.

## Main Office, R&D & Logistics

Avenida do Pólo 3, № 159, Carvalhosa 4590-137 Paços de Ferreira, Portugal

## Office

Rua Quinta do Bom Retiro Nº 16, Armazém 9 2820-690 Charneca da Caparica, Portugal T (+351) 212 964 100

### Info and Sales

E sales@vicoustic.com

www.vicoustic.com



© Vicoustic, 2021 V6

No parts of this document might be copied and/or published without written consent of Vicoustic.