Flat Panel VMT 2380x1190x20mm

Installation Manual



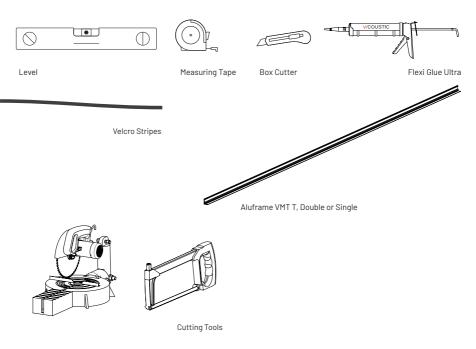
MATERIAL NEEDED

Included

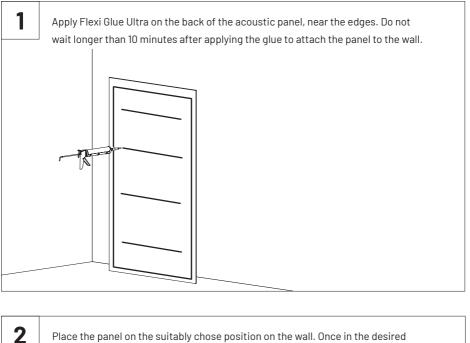


Flat Panel VMT 2380x1190x20mm

Not Included



*This product should be handled by two installers.

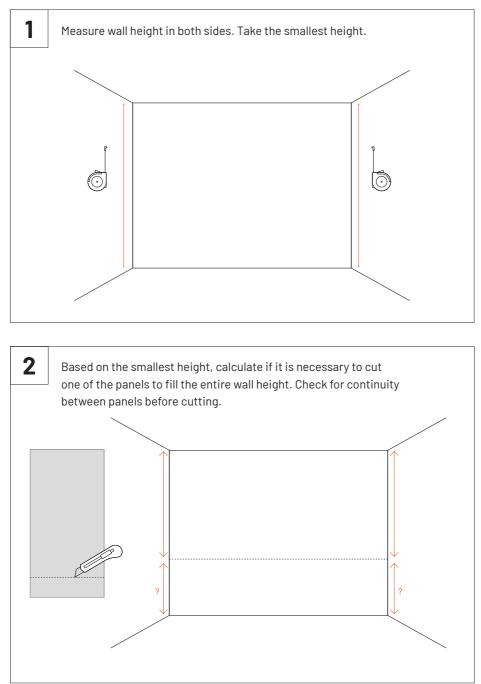



Place the panel on the suitably chose position on the wall. Once in the desired place, press firmly against the wall for 15 seconds.

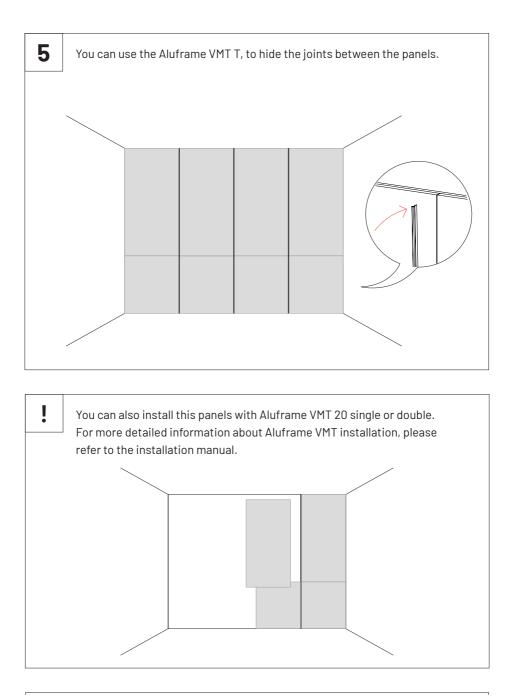
To ensure that you maximise the strength of the glue, don't make any adjustments to the panel after bonding

ļ

Full wall installation







Main Office, R&D & Logistics Avenida do Pólo 3, № 159, Carvalhosa 4590-137 Paços de Ferreira, Portugal

Office

Rua Quinta do Bom Retiro Nº 16, Armazém 9 2820-690 Charneca da Caparica, Portugal T (+351) 212 964 100

Info and Sales E sales@vicoustic.com

www.vicoustic.com



© Vicoustic, 2023 | V4

No parts of this document might be copied and/or published without written consent of Vicoustic.